

HOW TO MEASURE FOR REPLACEMENT GASKETS


STEP 1: IDENTIFY THE TYPE OF GASKET YOU NEED REPLACED














STEP 2: GET THE DIMENSIONS OF THE CLEAR OPENING



For KPSG Manufactured Doors: Provide the Clear Opening Dimensions and either order online or with our parts team

For all other Manufactured Doors or if you only have the measurement of the gasket itself, please contact our parts team directly





To measure the width, stand inside the door and measure the clear opening – picture trying to carry a box through the door. That's the width you need to measure.



To measure the height, measure the clear area of the interior opening – basically from the floor to the horizontal door frame visible on the inside.



Don't worry about the actual door height -we don't need it.



800.633.3426 • kpsglobal.com